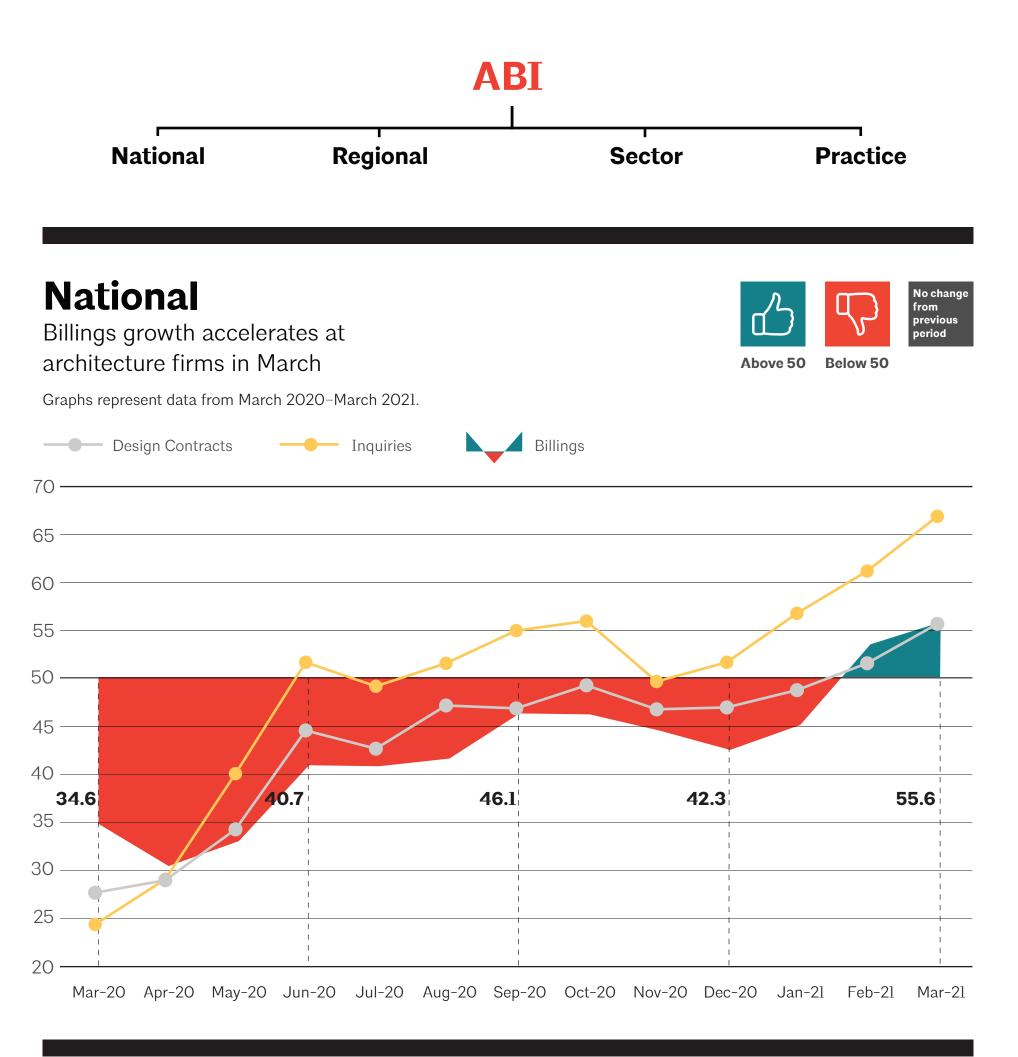


Architecture Billings Index (ABI) March 2021

The Architecture Billings Index (ABI) is a diffusion index derived from the monthly Work-on-the-Boards survey, conducted by the AIA Economics & Market Research Group. The ABI serves as a leading economic indicator that leads nonresidential construction activity by approximately 9-12 months. The survey panel asks participants whether their billings increased, decreased, or stayed the same in the month that just ended. According to the proportion of respondents choosing each option, a score is generated, which represents an index value for each month. An index score of 50 represents no change in firm billings from the previous month, a score above 50 indicates an increase in firm billings from the previous month, and a score below 50 indicates a decline in firm billings from the previous month.

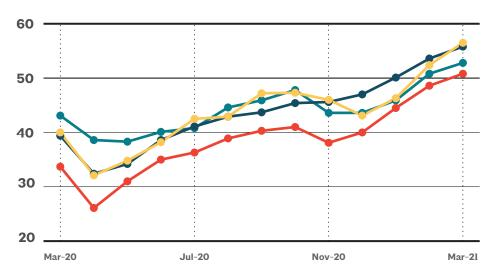
*All graphs represent data from March 2020–March 2021.

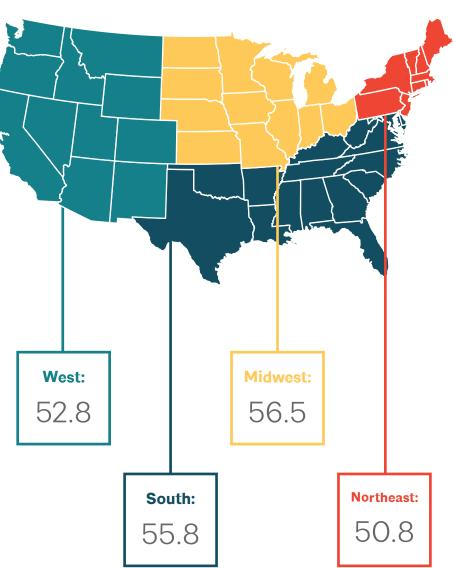


Regional

Business conditions improve in all regions of the country, even the hard-hit Northeast

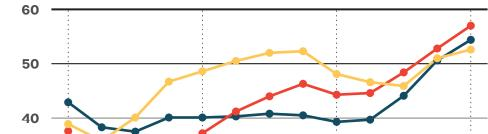
Graphs represent data from March 2020–March 2021 across the four regions. 50 represents the diffusion center. A score of 50 equals no change from the previous month. Above 50 shows increase; Below 50 shows decrease. 3-month moving average.






Sector

Firms with a commercial/industrial specialization continue to see a strong rebound in billings



Graphs represent data from March 2020-March 2021 across the three sectors. 50 represents the diffusion center. A score of 50 equals no change from the previous month. 30 Above 50 shows increase; Below 50 shows decrease. 3-month moving average. 20

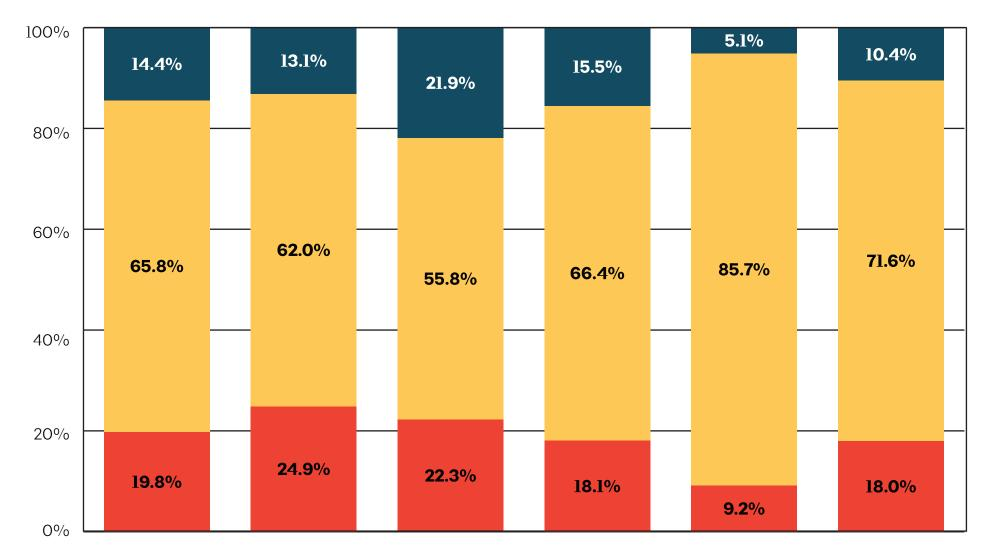


Practice

Net decline in positions lost due to the pandemic highest for non-licensed architectural design and nontechnical staff positions



units: % of firms reporting given change in head count at their firm since January 2020 by position category



Licensed architects

Non-licensed architectural design professionals

Emerging professionals on the path to licensure

Other design professionals*

Technical staff Nontechnical staff (non-billable)** (non-billable)***

> *e.g., interior designers, engineers **e.g., CAD manager, IT manager ***e.g., marketing, bookkeeper, HR